

P/N: 87504-0404

Copyright

© 2019, FLIR Systems, Inc.

All rights reserved worldwide. Names and marks appearing herein are either registered trademarks or trademarks of FLIR Systems and/or its subsidiaries. All other trademarks, trade names or company names referenced herein are used for identification only and are the property of their respective owners.

Document identity

Publ. No.: 87504-0404 Commit: 61816 Language:

Modified: 2019-12-11 Formatted: 2019-12-11

Website

http://www.flir.com

Customer support

http://support.flir.com

Disclaimer

Specifications subject to change without further notice. Camera models and accessories subject to regional market considerations. License procedures may apply. Products described herein may be subject to US Export Regulations. Please refer to exportquestions@flir.com with any questions.



General description

The FLIR TG297 combines accurate temperature measurement with the ability to image up to 1030°C (1886°F). FLIR MSX enhancement improves image clarity by embossing visual scene details on full thermal images. The FLIR TG297 is ideal for high-temperature industrial uses such as measuring the heat of glass furnaces, kilns, and forges as well as manufacturing applications, allowing you to accurately target potential faults, troubleshoot repairs, and monitor processes. Record images to assure that machinery and systems are functioning safely and at peak efficiency.

Key features:

- See beyond the limitations of single-spot IR thermometers with a 160 x 120 (19,200 pixel) true thermal imager.
- FLIR patented MSX enhancement adds sharp visual detail to thermal images, making it easier to diagnose problems.
- Measure a wide range of temperatures, from -25°C to 1030°C (-13°F to 1886°F).
- Multipoint Laser pointer provides a circle to clearly show the area you are measuring.
- Rugged and reliable with an IP54 enclosure that protects the camera from dirt, dust, and oil.

Imaging and optical data	
IR resolution	160 × 120 pixels
Digital image enhancement	Yes
Thermal sensitivity/NETD	< 70 mK
Field of view (FOV)	57° × 44°
Minimum focus distance	0.3 m (0.98 ft.)
Distance to spot ratio	30:1
Pseudo dual range	Range 1 < 400°C (< 752°F); Range 2 > 400°C (> 752°F)
Image frequency	8.7 Hz
Focus	Fixed
Detector data	
Focal plane array/spectral range	Uncooled microbolometer/7.5–14 μm
Detector pitch	12 μm



P/N: 87504-0404

Image presentation			
Display resolution	320 × 240 pixels		
Surface brightness (cd/m²)	400		
Screen size	2.4 in. portrait		
Viewing angle	80°		
Color depth (bits)	24		
Aspect ratio	4:3		
Display technology	TFT		
Cover glass material	Optical grade silicon		
Image adjustment	Automatic		
Image modes	MSX (Multi Spectral Dynamic Imaging) Visual with temperature reading		
Gallery	Yes		
Measurement			
Object temperature range	-25 to 1030°C (-13 to 1886°F)		
Object temperature range and accuracy	-25 to 0°C (-13 to 32°F), acc. ±3°C (±7°F)		
(ambient temp. 15 to 35°C (59 to 95°F))	0 to 50°C (32 to 122°F), acc. ±2.5°C (±5°F)		
	50 to 100°C (122 to 212°F), acc. ±1.5°C (±3°F)		
	100 to 500°C (212 to 932°F), acc. ±2.5%		
	500 to 1030°C (932 to 1886°F), acc. ±3%		
IR temperature resolution	0.1°C (0.2°F)		
Repeatability of reading	±1% of reading or ±1°C (2°F), whichever is greater		
Response time	150 ms		
IR thermometer measurement	Continuous scanning		
Minimum measurement distance	0.26 m (0.85 ft.)		
Measurement analysis			
Spotmeter	Center spot on/off		
Color palettes	 Iron Rainbow Whitehot Blackhot Arctic Lava 		



P/N: 87504-0404

Set up	
Set-up	
Set-up commands	Local adaptation of units, language, date, and time formats
	Screen brightness (high, medium, low)
	Gallery, deletion of images
Emissivity correction	Yes: 4 pre-set levels with custom adjustment of 0.1–0.99
Languages	Czech, Danish, Dutch, English, Finnish, French, German, Greek, Hungarian, Italian, Japanese, Korean, Norwegian, Polish, Portuguese, Russian, simplified Chinese, Spanish, Swedish, traditional Chinese, Turkish
Service functions	
Camera software update	Use PC software FLIR Tools
Storage of images	
Storage media	eMMC 4GB
Image storage capacity	50,000 images
Image file format	JPEG with spot temp in meta tag
Digital camera	
Resolution	2 MP (1600 × 1200 pixels)
Focus	Fixed
Field of view	$71^{\circ} \times 56^{\circ}$, adapts to the IR lens
Flashlight	
Flashlight	Bright LED on/off
LED CCT	6500 K
LED CRI	70
Beam angle	±20°
Rated power	0.5 W
Light output (Lumens)	100
Laser pointer	
Laser pointer	Indicating the size of the measurement area
Laser	Class 1
Data communication interfaces	
Interfaces	USB 2.0, Bluetooth
USB	USB Type-C: data transfer/power
USB standard	USB 2.0 High Speed
Bluetooth	BLE
Power system	
Battery type	Rechargeable Li ion battery
Battery voltage	3.6 V



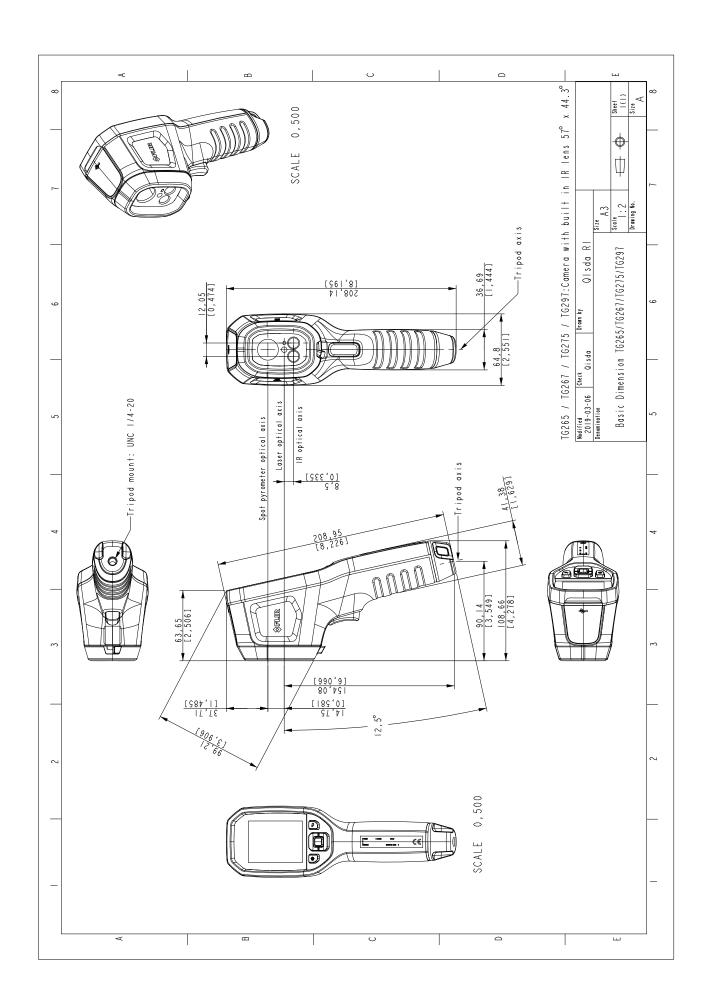
P/N: 87504-0404

Power system			
Battery operating time	5 hours of scanning (LCM medium brightness) 4.5 hours with laser on (LCM medium brightness)		
Battery charge life	30 days minimum		
Charging system	Battery is charged inside the camera		
Charging time	4 hours to 90%, 6 hours to 100%		
Charging temperature	0 to 45°C (32 to 113°F)		
Power management	Adjustable: off, 5 minutes, 15 minutes, 30 minutes		
Environmental data			
Operating temperature range	-10 to 45°C (14 to 113°F)		
Storage temperature range	-30 to 55°C (-22 to 131°F)		
Humidity (operating and storage)	0–90% relative humidity (RH) (0 to 37°C (32 to 98.6°F)) 0–65% RH (37 to 45°C (98.6 to 113°F))		
	0–45% RH (45 to 55°C (113 to 131°F))		
EMC	 EN 61000-6-3 EN 61000-6-2 FCC 47 CFR Part 15 Class B 		
Magnetic fields	EN 61000-4-8 class 3		
Radio spectrum	 ETSI EN 300 328 FCC Part 15.249 RSS-247 Issue 2 EN 301 489-1:2011 EN 301 489-17:2009 		
Encapsulation	IP 54 (IEC60529)		
Shock	25 g (IEC 60068-2-27)		
Vibration	2 g (IEC 60068-2-6)		
Drop	Designed for 2 m (6.56 ft.)		
Safety	CE/CB/EN61010/UL		
Environmental safety	REACH Regulation EC 1907/2006 RoHS2 Directive 2011/65/EC WEEE Directive 2012/19/EC JIS C 6802:2011 laser directive (ongoing) IEC 60825-1 class I laser directive FDA laser		
Humidity requirement	IEC 60068-2-30 / 24h 95% Relative Humidity +25 - +70°C / 2 Cycles (Storage) IEC 60068-2-30 / 24h 95% Relative Humidity +25 - +40°C / 2 Cycles (Operating)		
Physical data			
Weight (including battery)	0.394 kg (13.9 oz.)		
Size (L × W × H)	210 × 64 × 81 mm (8.3 × 2.5 × 3.2 in.)		



P/N: 87504-0404

Warranty and service	
Warranty	http://www.flir.com/warranty/
Shipping information	
Packaging, type	Cardboard box
Packaging, contents	 TG297 Printed documentation Wrist strap lanyard USB cable Pouch
Packaging, weight	0.942 kg (2.08 lb.)
Packaging, size	$284 \times 151 \times 105 \text{ mm} (11.2 \times 5.95 \times 4.12 \text{ in.})$
EAN-13	7332558023853
UPC-12	845188019600
Country of origin	Taiwan





August 7, 2019 Täby, Sweden

AQ320366

CE Declaration of Conformity - EU Declaration of Conformity

Product: FLIR TG267, TG275, TG297 Name and address of the manufacturer: FLIR Systems AB PO Box 7376 SE-187 15 Täby, Sweden

This declaration of conformity is issued under the sole responsibility of the manufacturer.

The object of the declaration: FLIR TG267, TG275, TG297.

The object of the declaration described above is in conformity with the relevant Union harmonisation legislation:

Directives:

Directive 2014/30/EU Electromagnetic Compability
Directive 2014/53/EU Radio Equipment Directive (RED)
Directive 2011/65/EU RoHS and 2015/830/EU

Standards:

Safety:

EMC: EN 61326-1:2013 EMC control and laboratory use – General regs

Draft EN 301489-1 v2.2.0:2017-03 EMC for radio equipment – Common tech reqs
Draft EN 301489-17 v3.2.0:2017-03 ERM – EMC for radio eq – Wideband HIPERLAN

Laser: EN 60825-1 Safety of laser products

Radio: EN 300 328 v2.1.1 Harmonized EN covering essential

requirements of the R&TTE Directive UL 60950-1, 3rd Ed Information technology equipment

FLIR Systems ABQuality Assurance

Lea Dabiri

Quality Manager

the Dam









检测报告

Test Report

报告编号(Report No.): S19-B0337-1

产品名称(Product Name): 可充式锂离子电池组

Rechargeable Lithium-ion Battery Pack

型号 (Model/Type) : S18650-3000-1S1P

委托方(Client) : 佳世达科技股份有限公司

Qisda Corporation



检测报告 Test Report

报告编号(Report No.): S19-B0337-1

共 14页 (Page 1 of 14)

12 12 11 2 (Kepott 140./: 513 00331 1			六 14只(Lage 1 Of 14)		
产品名称 Product Name	可充式锂离子电池组 Rechargeable Lithium-ion Battery Pack	委托方 Client	佳世达科技股份 ² Qisda Corporation			
型号规格 Model/Type	S18650-3000-1S1P, 3.6V, 3000mAh, 10.8Wh	委托方地址 Client Address	333 桃园市龟山区山莺路 157号 157 Shan-ying Road, Gucishan Taoyuan 333, Taiwan			
样品数量 Sample Quantity	单一电池电池组 18, 电池 25 18 single cell batteries, 25 cells	制造商 Manufacturer	深圳市卓能新能源股份有限公司 Shenzhen Zhuoneng New Energy Co.,Ltd			
样品来源 Sample Source	送样 Submitted by Manufacturer	制造商地址 Manufacturer Address	工业园 Tongfuyu Industri Road,Pingdong Co	同区坪地街道富坪中路六号同富裕 al Park,No.6,Fuping Middle ommunity,Longgang City,Guangdong Province		
收样日期 Receipt Sample Date	2019.04.15	生产厂 Factory	深圳市卓能新能 Shenzhen Zhuone	原股份有限公司 ng New Energy Co.,Ltd		
试验类别 Testing Kind	委托试验 Entrusted Test	生产厂地址 Factory Address	广东省深圳市龙岗区坪地街道富坪中路六号同富裕 工业园 Tongfuyu Industrial Park,No.6,Fuping Middle Road,Pingdong Community,Longgang District,Shenzhen City,Guangdong Province			
检验日期 Testing Date	开始时间(Start Date): 2019.04.16 结束时间(Complete Date): 2019.04.26					
试验环境 Testing Environment	温度(Temperature): (22.2~24.9) ℃; 湿度(Humidity): (40~68) %R.H.; 大气压力(Atmospheric Pressure): 101kPa					
试验标准 /方法 Testing Standard /Method	UN 38.3, Rev.6《关于危险货物运输的建议书—试验和标准手册》第三部分 38.3 节《金属锂电池和锂离子电池组》 " <i>Recommendations on the TRANSPORT OF DANGEROUS GOODS-Manual of Tests and Criteria</i> ", Sixth revised edition, Part III, 38.3"Lithium metal and lithium ion batteries"(UN 38.3).					
试验概况与 分析 Testing Description	根据 UN 38.3《关于危险货物运输的建议书—试验和标准手册》第三部分 38.3 节《金属锂电池和锂离子电池组》,对电池组进行了高度模拟试验、温度试验、振动试验、冲击试验、外部短路试验以及过度充电试验,对其元件电池进行了撞击试验以及强制放电试验。According to UN 38.3, batteries are subjected to Altitude simulation, Thermal test, Vibration, Shock, External short circuit and the Overcharge test, its component cells are subjected to Impact and Forced discharge test.					
试验结论 Verdict		符合罗	E求 Qualified			
试 验 Tested by	43年	日期(Date	e): 2019.04.29	多海性研护		
市 核 Checked by	日期 (Date): 2019.04.29 中国电子技术标准を研究院 赛西实验室 Chine Fretzenics					
批准	王莹		日期(Date): 2019.04.30 Standardization stitute Laboratory			
Approved by	郭建宇 Guo Jianyu: 质量负责人 Quality Manager 王莹 Wang Ying: 技术负责人 Technical Manager 何鹏林 He Penglin:副主任 Vice Director					
注: 判定栏中"	P"表示合格,"N"表示不适片		表示不合格,"—"	表示不做判定。		

Notes: In verdict column, "P" means pass, "N" means no application, "F" means fail, "—"means no Verdict.

样品描述及说明 General product information

样品类型(Sample Type):

是合可允电 是 Rechargeable or not YES

口止池 Cell	用途 Use	_	化学组分 Electrochemistry System	_
☑单一电池 电池组 Single cell Battery	用途 Use	ル子产品 Electrical Products	型号 Battery Model	S18650-3000-1S1P
	组成方式 Composing Mode	1 串 1 并 1S1P	电池化学组分 Electrochemistry System	三元材料 Li(NiCoMn)O ₂
	电池生产厂 Manufacturer of Cell		深圳市卓能新能源股份有限公司 Shenzhen Zhuoneng New Energy Corpo limited	
	电池型号 Cell Model 18650		电池容量 Cell Capacity	3000mAh

样品参数:

标称电压	3.6V	额定容量	3000mAh	额定能量	10.8Wh
Nominal Voltage	3.0 1	Rated Capacity	3000Hz Hi	Rated Energy	10.0 111
充电限制电压		最大连续充电电流		 充电电流	
Max. Charging	4.35V	Max. Charging		Charging Current	600mA
Voltage		Current		Charging Current	
放电终止电压		最大放电电流		充电截止电流	
Discharge Cut-off	2.75V	Max. Discharging	1500mA	Charge Cut-off	60mA
Voltage		Current		Current	

测试项目、样品及顺序 Test items, sample and Order

测试编号 Test No.	测试项目 Test Items	样品编号 Sample No.	结论 Verdiet
T1	高度模拟 Altitude simulation	A1~A10	P
T2	温度试验 Thermal test	A1~A10	P
Т3	振动 Vibration	A1~A10	P
T4	冲击 Shock	A1~A10	P
T5	外短路 External short circuit	A1~A10	P
Т6	撞击/挤压 Impact / Crush	C1~C5	P
T7	过度充电 Overcharge	Λ11~Λ14, Β1~Β4	P
Т8	强制放电 Forced discharge	D1~D10, E1~E10	P

样品的预处理: A1~A14 为 1 次循环完全充电状态: B1~B4 为 50 次循环完全充电状态: C1~C5 为 1 次循环 50%额定容量: D1~D10: 1 次循环完全放电状态: E1~E10: 50 次循环完全放电状态。其中: A1~A14、B1~B4 为电池组,C1~C5、D1~D10、E1~E10 为其元件电池。

Pretreatment of the samples: A1 \sim A14 in first cycle in fully charged states; B1 \sim B4: in after 50 cycles ending in fully charged states; C1 \sim C5: in first cycle at 50% of the design rated capacity; D1 \sim D10: in first cycle in fully discharged states; E1 \sim E10: in after 50 cycles in fully discharged states.

NOTES: A1~A14, B1~B4 are batteries, C1~C5, D1~D10, E1~E10 are component cells.

试验顺序:

T6 → 结束 End

T7 → 结束 End

T8 → 结束 End

电池或锂离子电池组质量 Mass of cell or battery (M)	质量损失限值 Mass loss limit
M<1g	0.5%
1 g≤M≤75g	0.2%
M>75g	0.1%

38.3.4.1 试验 T.1: 高度模拟 Test T.1: Altitude simulation

P

38.3.4.1.1 目的

本试验模拟在低压条件下的空运。

38.3.4.1.2 试验程序

试验电池和电池组应在压力等于或低于 11.6 千帕和环境温度(20±5)℃下存放至少 6 小时。

38.3.4.1.3 要求

如果无渗漏、无排气、无解体、无破裂和无起火,并且每个试验电池或电池组在试验后的开路电压不小于 其在进行这一试验前电压的 90%。电池和电池组即符合这一要求。有关电压的要求不适用于完全放电状 态的试验电池和电池组。

38.3.4.1.1 Purpose

This test simulates air transport under low-pressure conditions.

38.3.4.1.2 Test procedure

Test cells and batteries shall be stored at a pressure of 11.6 kPa or less for at least six hours at ambient temperature (20±5)°C.

38.3.4.1.3 Requirement

Cells and batteries meet this requirement if there is no mass loss, no leakage, no venting, no dis assembly, no rupture and no fire and if the open circuit voltage of each test cell or battery after testing is not less than 90% of its voltage immediately prior to this procedure. The requirement relating to voltage is not applicable to test cells and batteries at fully discharged states.

样品	试验前 E	Before test	试验后	After test	质量亏损	电压亏损	
编号	 质量(g)	电压(V)	 质量(g)	电压(V)	灰里り板 Mass loss	Voltage loss	判定:是否符合要求
Sample	Mass	Pが(v) Voltage	Mass	Voltage	(%)	(%)	Verdict
No.	Iviass	vonage	IVIASS	voltage	(70)	(70)	
A1	48.168	4.302	48.166	4.279	0.00	0.53	P
A2	47.984	4.309	47.982	4.284	0.00	0.58	P
A3	47.983	4.308	47.982	4.284	0.00	0.56	P
A4	48.137	4.309	48.135	4.285	0.00	0.56	P
A5	48.075	4.300	48.073	4.277	0.00	0.53	P
A6	47.928	4.306	47.926	4.282	0.00	0.56	P
A7	47.995	4.303	47.992	4.279	0.01	0.56	P
Λ8	48.172	4.308	48.172	4.284	0.00	0.56	P
A9	47.964	4.300	47.963	4.277	0.00	0.53	P
A10	47.966	4.306	47.965	4.282	0.00	0.56	P

38.3.4.2 试验 T.2: 温度试验 Test T.2: Thermal test

Ρ

38.3.4.2.1 日的

本试验评估电池和锂离子电池组的密封完善性和内部电连接。试验是利用迅速和极端的温度变化进行的。 38.3.4.2.2 试验程序

试验电池和电池组应先在试验温度等于(72±2)℃下存放至少6小时,接着再在试验温度等于(-40±2)℃下存放至少6小时。两个极端试验温度之间的最大时间间隔为30分钟。此一程序重复进行,共完成10次,接着将所有试验电池和电池组在环境温度(20±5)℃下存放24小时。对于大型电池和电池组,暴露于极端试验温度的时间至少应为12小时。

38.3.4.2.3 要求

如果无渗漏、无排气、无解体、无破裂和无起火,并且每个试验电池或电池组在试验后的开路电压不小于 其在进行这一试验前电压的 90%。电池和电池组即符合这一要求。有关电压的要求不适用于完全放电状 态的试验电池和电池组。

38.3.4.2.1 Purpose

This test assesses cell and battery seal integrity and internal electrical connections. The test is conducted using rapid and extreme temperature changes.

38.3.4.2.2 Test procedure

Test cells and batteries are to be stored for at least six hours at a test temperature equal to $(72 \pm 2)^{\circ}$ C, followed by storage for at least six hours at a test temperature equal to $(-40 \pm 2)^{\circ}$ C. The maximum time interval between test temperature extremes is 30 minutes. This procedure is to be repeated 10 times, after which all test cells and batteries are to be stored for 24 hours at ambient temperature (20 ± 5) °C. For large cells and batteries the duration of exposure to the test temperature extremes should be at least 12 hours.

38.3.4.2.3 Requirement

Cells and batteries meet this requirement if there is no mass loss, no leakage, no venting, no dis assembly, no rupture and no fire and if the open circuit voltage of each test cell or battery after testing is not less than 90% of its voltage immediately prior to this procedure. The requirement relating to voltage is not applicable to test cells and batteries at fully discharged states.

样品	试验前 E	Before test	试验后.	After test	质量亏损	电压亏损	
编号 Sample No.	质量(g) Mass	电压(V) Voltage	质量(g) Mass	电压(V) Voltage	Mass loss (%)	Voltage loss (%)	判定:是否符合要求 Verdiet
A1	48.166	4.279	48.159	4.133	0.01	3.41	P
A2	47.982	4.284	47.976	4.132	0.01	3.55	P
А3	47.982	4.284	47.976	4.132	0.01	3.55	P
A4	48.135	4.285	48.126	4.133	0.02	3.55	P
A5	48.073	4.277	48.066	4.132	0.01	3.39	P
A6	47.926	4.282	47.920	4.133	0.01	3.48	P
A7	47.992	4.279	47.987	4.133	0.01	3.41	P
A8	48.172	4.284	48.165	4.132	0.01	3.55	P
A9	47.963	4.277	47.956	4.132	0.01	3.39	P
A10	47.965	4.282	47.960	4.131	0.01	3.53	P

38.3.4.3 试验 T.3: 振动 Test T.3: Vibration

Ρ

38.3.4.3.1 日的

本试验模拟运输过程中的振动。

38.3.4.3.2 试验程序

电池和电池组紧固于振动机平台,但不得造成电池变形,并能准确可靠地传播振动。振动应是正弦波形,频率在 7 赫兹和 200 赫兹之间,再回到 7 赫兹,跨度为 15 分钟。这一振动过程须对三个互相垂直的电池 安装方位的每一个方向都重复进行 12 次,总共为时 3 小时。其中一个振动方向必须与端面垂直。

作对数式频率扫描,对总质量不足 12 千克的电池和电池组(电池和小型电池组),和对 12 千克及更大的电池组(大型电池组)有所不同。

对电池和小型电池组:从 7 赫兹开始,保持 1gn 的最大加速度,直到频率达到 18 赫兹。然后将振幅保持在 0.8 毫米(总偏移 1.6 毫米),并增加频率直到最大加速度达到 8gn(频率约为 50 赫兹)。将最大加速度保持在 8gn 直到频率增加到 200 赫兹。

38.3.4.3.3 要求

如果试验中和试验后无渗漏、无排气、无解体、无破裂和无起火,并且每个试验电池或电池组在第三个垂直安装方位上的试验后的立即测得的开路电压不小于在进行这一试验前电压的 90%。电池和电池组即符合本项要求。有关电压的要求不适用于完全放电状态的试验电池和电池组。

38.3.4.3.1 Purpose

This test simulates vibration during transport.

38.3.4.3.2 Test procedure

Cells and batteries are firmly secured to the platform of the vibration machine without distorting the cells in such a manner as to faithfully transmit the vibration. The vibration shall be a sinusoidal waveform with a logarithmic sweep between 7 Hz and 200 Hz and back to 7 Hz traversed in 15 minutes. This cycle shall be repeated 12 times for a total of 3 hours for each of three mutually perpendicular mounting positions of the cell. One of the directions of vibration must be perpendicular to the terminal face.

The logarithmic frequency sweep shall differ for cells and batteries with a gross mass of not more than 12 kg(cells and small batteries), and for batteries with a gross mass of more than 12 kg (large batteries).

For cells and small batteries: from 7 Hz a peak acceleration of 1 g_n is maintained until 18 Hz is reached. The amplitude is then maintained at 0.8 mm (16 mm total excursion) and the frequency increased until a peak acceleration of 8 g_n occurs (approximately 50 Hz). A peak acceleration of 8 g_n is then maintained until the frequency is increased to 200 Hz.

38.3.4.3.3 Requirement

Cells and batteries meet this requirement if there is no mass loss, no leakage, no venting, no disassembly, no rupture and no fire and if the open circuit voltage of each test cell or battery after testing is not less than 90% of its voltage immediately prior to this procedure. The requirement relating to voltage is not applicable to test cells and batteries at fully discharged states.

and bane	ries at raily	les at rany disentinged states.						
样品	试验前 F	Before test	试验后 After test		 质量分损 电压分损			
编号 Sample No.	质量(g) Mass	电压(V) Voltage	质量(g) Mass	电压(V) Voltage	Mass loss (%)	Voltage loss (%)	判定:是否符合要求 Verdict	
A1	48.159	4.133	48.154	4.132	0.01	0.02	P	
A2	47.976	4.132	47.968	4.131	0.02	0.02	P	
A3	47.976	4.132	47.971	4.131	0.01	0.02	P	
A4	48.126	4.133	48.120	4.132	0.01	0.02	P	
A5	48.066	4.132	48.062	4.132	0.01	0.00	P	
A6	47.920	4.133	47.918	4.132	0.00	0.02	P	
A7	47.987	4.133	47.979	4.132	0.02	0.02	P	
A8	48.165	4.132	48.162	4.131	0.01	0.02	P	
A9	47.956	4.132	47.951	4.131	0.01	0.02	P	
A10	47.960	4.131	47.956	4.130	0.01	0.02	Р	

38.3.4.4 试验 T.4: 冲击 T.4: Shock

P

38.3.4.4.1 日的

本试验模拟运输过程中可能发生的撞击。

38.3.4.4.2 试验程序

电池和电池组用坚硬支架紧固在试验装置上,支架支撑着每个试验电池组的所有安装面。每个电池须经受最大加速度 150g。和脉冲持续时间 6 毫秒的半正弦波冲击。另外,每个大型电池须经受最大加速度 50g。和脉冲持续时间 11 毫秒的半正弦波冲击。每个电池组应根据电池组的质量而经受不同最大加速度的半正弦波冲击。

电池组	最大加速度	脉冲持续时间
小型电池组	150g _m 或加速度(g _s) = 「100850 质量 中的较小者	6ms
大型电池组	50g _m 或加速度(g ₋)= 30000 质 里 中的较小者	11ms
注: 质量以公斤表		

每个电池组须在三个互相垂直的电池或电池组安装方位的正方向经受三次冲击,接着在反方向经受三次冲击,总共经受 18 次冲击。

38.3.4.4.3 要求

如果无渗漏、无排气、无解体、无破裂和无起火,并且每个试验电池或电池组在试验后的开路电压不小于 其在进行这一试验前电压的 90%。电池和电池组即符合这一要求。有关电压的要求不适用于完全放电状 态的试验电池和电池组。

38.3.4.4.1 Purpose

This test simulates possible impacts during transport.

38.3.4.4.2 Test procedure

Test cells and batteries shall be secured to the testing machine by means of a rigid mount which will support all mounting surfaces of each test battery.

Each cell shall be subjected to a half-sine shock of peak acceleration of 150 g_n and pulse duration of 6 milliseconds. Alternatively, large cells may be subjected to a half-sine shock of peak acceleration of 50 g_n and pulse duration of 11 milliseconds.

Each battery shall be subjected to a half-sine shock of peak acceleration depending on the mass of the battery. The pulse duration shall be 6 milliseconds for small batteries and 11 milliseconds for large batteries. The formulas below are provided to calculate the appropriate minimum peak accelerations.

38.3.4.4.3 Requirement

Cells and batteries meet this requirement if there is no mass loss, no leakage, no venting, no dis assembly, no rupture and no fire and if the open circuit voltage of each test cell or battery after testing is not less than 90% of its voltage immediately prior to this procedure. The requirement relating to voltage is not applicable to test cells and batteries at fully discharged states.

***************************************	and currently discharged states.							
样品	试验前 I	Before test	试验后.	After test	质量亏损	- 电压亏损		
编号	质量(g)	电压(V)	质量(g)	电压(V)	Mass loss	Voltage loss	判定:是否符合要求	
Sample	Mass	` ′	Mass	` '	(%)	(%)	Verdict	
No.	IVIASS	Voltage	IVIASS	Voltage	1. 707	(70)		
A1	48.154	4.132	48.154	4.132	0.00	0.00	P	
Λ2	47.968	4.131	47.968	4.130	0.00	0.02	P	
A3	47.971	4.131	47.971	4.130	0.00	0.02	P	
A4	48.120	4.132	48.120	4.132	0.00	0.00	P	
A5	48.062	4.132	48.062	4.132	0.00	0.00	P	
A6	47.918	4.132	47.918	4.130	0.00	0.05	P	
A7	47.979	4.132	47.979	4.132	0.00	0.00	P	
A8	48.162	4.131	48.162	4.130	0.00	0.02	P	
A9	47.951	4.131	47.951	4.130	0.00	0.02	Р	
A10	47.956	4.130	47.956	4.130	0.00	0.00	P	

38.3.4.5 试验 T.5: 外部短路 T.5: External short circuit

Ρ

38.3.4.5.1 目的

本试验模拟外部短路。

待试验电池或电池组经一段时间的加热后,使其外壳温度稳定到 57±4℃。加热时间取决于电池或电池组的大小和设计,并进行评估和记录。如果无法评估,小型电池和电池组应至少为 6h,大型电池和电池组应至少为 12h。然后使电池或电池组在 57±4℃下经受总外部电阻小于 0.1 欧姆的短路条件。

这一短路条件应在电池或电池组外壳温度回到 57±4℃后继续至少 1 小时,对大型电池组,温度下降到最高温升值的一半,并要低于该值。

短路和温度下降过程应在试验环境温度条件下进行。

38.3.4.5.3 要求

如果外壳温度不超过 170℃,并且在试验过程中及试验后 6 小时内无解体、无破裂,无起火,电池和电池组即符合本项要求。

38.3.4.5.1 Purpose

This test simulates an external short circuit.

38.3.4.5.2 Test procedure

The cell or battery to be tested shall be shall be heated for a period of time necessary to reach a homogeneous stabilized temperature of 57 ± 4 °C, measured on the external case. This period of time depends on the size and design of the cell or battery and should be assessed and documented. If this assessment is not feasible, the exposure time shall be at least 6 hours for small cells and small batteries, and 12 hours for large cells and large batteries. Then the cell or battery at 57 ± 4 °C shall be subjected to one short circuit condition with a total external resistance of less than 0.1 ohm.

This short circuit condition is continued for at least one hour after the cell or battery external case temperature has returned to 57 ± 4 °C, or in the case of the large batteries, has decreased by half of the maximum temperature increase observed during the test and remains below that value.

The short circuit and cooling down phases shall be conducted at least at ambient temperature.

38.3.4.5.3 Requirement

Cells and batteries meet this requirement if their external temperature does not exceed 170°C and there is no dis assembly, no rupture and no fire within six hours of this test.

样品编号	最高温度(℃)	判定: 是否符合要求
Sample No.	Maximum Temperature	Verdict
A1	57.1	P
A2	56.7	P
A3	58.3	P
A4	58.1	P
A5	57.0	P
A6	56.8	P
A7	57.1	P
Λ8	57.8	P
A9	57.4	Р
A10	57.5	P

38.3.4.6 试验 T.6 A: 撞击 Test T.6 A: Impact

P

38.3.4.6.1 日的

本节的试验模拟撞击或挤压等可能造成内部短路的机械性破坏。

38.3.4.6.2 试验程序—撞击(适用于直径不小于18毫米的圆柱电池)

试样电池或元件电池放在平坦表面上。一根 316 型不锈钢棒横放在试样中心,钢棒直径 15.8 毫米±0.1 毫米,长度至少 6 厘米,或电池最长端的尺度,取二者之长者。将一块 9.1 千克±0.1 千克的重锤从 61±2.5 厘米高处跌落到钢棒和试样交叉处,使用一个几乎没有摩擦的、对落体重锤阻力最小的垂直轨道或管道加以控制。垂直轨道或管道用于引导落锤沿与水平支撑表面呈 90 度落下。

接受撞击的试样,纵轴应与平坦表面平行并与横放在试样中心的直径 15.8 毫米±0.1 毫米弯曲表面的纵轴垂直。每一试样只经受一次撞击。

38.3.4.6.4 要求

如果外壳温度不超过 170℃,并且在试验过程中及试验后 6 小时内无解体、无破裂,无起火,电池和电池 组即符合本项要求。

38.3.4.6.1 Purpose

These tests simulate mechanical abuse from an impact or crush that may result in an in tern al short circuit. 38.3.4.6.2Test procedure – Impact (applicable to cylindrical cells not less than 18 mm in diameter) The sample cell or component cell is to be placed on a flat smooth surface. A 15.8 mm ± 0.1 mm diameter, at least 6 cm long, or the longest dimension of the cell, whichever is greater, Type 316stainless steel bar is to be placed across the centre of the sample. A 9.1 kg ± 0.1 kg mass is to be dropped from a height of 61 ± 2.5 cm at the intersection of the bar and sample in a controlled manner using a near frictionless, vertical sliding track or channel with minimal drag on the falling mass. The vertical track or channel used to guide the falling mass shall be oriented 90 degrees from the horizontal supporting surface.

The test sample is to be impacted with its longitudinal axis parallel to the flat surface and perpendicular to the longitudinal axis of the 15.8 mm \pm 0.1mm diameter curved surface lying across the centre of the test sample. Each sample is to be subjected to only a single impact.

38.3.4.6.4 Requirement

Cells and component cells meet this requirement if their external temperature does not exceed 170 °C and there is no dis assembly and no fire during the test and within six hours after this test.

样品编号	最高温度(℃)	判定: 是否符合要求
Sample No.	Maximum Temperature	Verdict
C1	72.6	P
C2	84.0	P
C3	75.2	P
C4	75.8	P
C5	78.1	P

38.3.4.6 试验 T.6 B: 挤压 Test T.6 B: Crush

N

38.3.4.6.1 日的

本节的试验模拟撞击或挤压等可能造成内部短路的机械性破坏。

38.3.4.6.3 试验程序—挤压(适用于棱柱形、袋装、硬币/纽扣电池和直径小于 18 毫米的圆柱形电池)注:此处直径指设计参数(例如,18650 电池的直径为 18.0 毫米)。

将电池或元件电池放在两个平面之间挤压,挤压力度逐渐加大,在第一个接触点上的速度大约为 1.5 厘米 /秒。挤压持续进行,直到出现以下三种情况之一:

- (a) 施加的力量达到 13±0.78 千牛;
 - 例如: 川一个活塞直径 32 毫米的液压顶施力,直至液压顶的压力达到 17 兆帕。
- (b) 电池电压下降至少 100 毫伏; 或
- (c) 电池变形达到原始厚度的 50%或以上。
- 一旦达到最大压力,电压下降100毫伏或更多,或电池变形至少达原厚度的50%,即可解除压力。

棱柱形或袋装电池应从最宽的一面施压。纽扣/硬币形电池应从平坦表面施压。圆柱形电池应从纵轴垂直的方向施压。

每个试样电池或元件电池只做一次挤压试验。试样应继续观察 6 小时。试验应使用之前未做过其他试验的电池或元件电池。

38.3.4.6.4 要求

如果外壳温度不超过 170℃,并且在试验过程中及试验后 6 小时内无解体、无破裂,无起火,电池和元件电池即符合本项要求。

38.3.4.6.1 Purpose

These tests simulate mechanical abuse from an impact or crush that may result in an internal short circuit. 38.3.4.6.3Test Procedure – Crush (applicable to prismatic, pouch, coin/button cells and cylindrical cells less than 18 mm in diameter)

NOTE: Diameter here refers to the design parameter (for example the diameter of 18 650cells is 18.0 mm). A cell or component cell is to be crushed between two flat surfaces. The crushing is to be gradual with a speed of approximately 1.5 cm/s at the first point of contact. The crushing is to be continued until the first of the three options below is reached.

(a) The applied force reaches 13 kN \pm 0.78 kN;

Example: The force shall be applied by a hydraulic ram with a 32 mm diameter piston until a pressure of 17 MPa is reached on the hydraulic ram.

- (b) The voltage of the cell drops by at least 100 mV; or
- (c)The cell is deformed by 50% or more of its original thickness.

Once the maximum pressure has been obtained, the voltage drops by 100 mV or more, or the cell is deformed by at least 50% of its original thickness, the pressure shall be released.

A prismatic or pouch cell shall be crushed by applying the force to the widest side. A button/coin cell shall be crushed by applying the force on its flat surfaces. For cylindrical cells, the crush force shall be applied perpendicular to the longitudinal axis.

Each test cell or component cell is to be subjected to one crush only. The test sample shall be observed for a further 6 h. The test shall be conducted using test cells or component cells that have not previously been subjected to other tests.

38.3.4.6.4 Requirement

Cells and component cells meet this requirement if their external temperature does no t exceed $170\,^{\circ}\text{C}$ and there is no dis assembly and no fire during the test and within six hours after this test.

样品编号	最高温度 (℃)	判定: 是否符合要求		
Sample No.	Maximum Temperature	Verdiet		
_	_	_		
		_		
_	_	_		
_	_	_		
_	_	_		

38.3.4.7 试验 T.7: 过度充电 Test T.7: Overcharge

Ρ

38.3.4.7.1 日的

本试验评估可充电锂离子电池组或单体电池可充电电池组承受过度充电状况的能力。

38.3.4.7.2 试验程序

充电电流必须是制造商建议的最大连续充电电流的两倍。试验的最小电压应为如下:

- (a) 制造商建议的充电电压不大于 18 伏时,试验的最小电压应是电池组最大充电电压的两倍或 22 伏两者中的较小者。
- (b) 制造商建议的充电电压大于 18 伏时, 试验的最小电压应为最大充电电压的 1.2 倍。

试验应在环境温度下进行。进行试验的时间应为24小时。

38.3.4.7.3 要求

充电电池组如在进行过程中和试验后7天内无解体,无起火,即符合本项要求。

38.3.4.7.1 Purpose

This test evaluates the ability of a rechargeable battery or a single cell rechargeable battery to withstand an overcharge condition.

38.3.4.7.2 Test procedure

The charge current shall be twice the manufacturer's recommended maximum continuous charge current. The minimum voltage of the test shall be as follows:

- (a) when the manufacturer's recommended charge voltage is not more than 18V, the minimum voltage of the test shall be the lesser of two times the maximum charge voltage of the battery or 22V.
- (b) when the manufacturer's recommended charge voltage is more than 18V, the minimum voltage of the test shall be 1.2 times the maximum charge voltage.

Tests are to be conducted at ambient temperature. The duration of the test shall be 24 hours.

38.3.4.7.3 Requirement

Rechargeable batteries meet this requirement if there is no dis assembly and no fire within seven days of the test.

- · · · · · · · · · · · · · · · · · · ·	
样品编号 Sample No.	判定:是否符合要求
Sample No.	Verdict
A11	Р
A12	P
A13	p
A14	p
B1	P
B2	P
В3	P
B4	P

38.3.4.8 试验 T.8: 强制放电 Test T.8: Forced discharge

P

38.3.4.8.1 日的

本试验评估原电池或充电电池承受强制放电状况的能力。

38.3.4.8.2 试验程序

每个电池必须在环境温度下与 12 伏的直流电电源串联在起始电流等于制造商给定的最大放电电流的条件下强制放电。

将适当大小和额定值的电阻负荷与试验电池串联,计算得出给定的放电电流。对每个电池进行强制放电,放电的时间(小时)应等于其额定容量除以初始试验电流(安培)。

38.3.4.8.3 要求

原电池或充电电池如在试验过程中和试验后7天内无解体,无起火,即符合本项要求。

38.3.4.8.1 Purpose

This test evaluates the ability of a primary or a rechargeable cell to withstand a forced discharge condition.

38.3.4.8.2 Test procedure

Each cell shall be forced discharged at ambient temperature by connecting it in series with a12V D.C. power supply at an initial current equal to the maximum discharge current specified by the manufacturer.


The specified discharge current is to be obtained by connecting a resistive load of the appropriate size and rating in series with the test cell. Each cell shall be forced discharged for a time interval (in hours) equal to its rated capacity divided by the initial test current (in ampere).

38.3.4.8.3 Requirement


Primary or rechargeable cells meet this requirement if there is no dis assembly and no fire during the test and within seven days after the test.

样品编号	判定: 是否符合要求	样品编号	判定: 是否符合要求	
Sample No.	Verdict	Sample No.	Verdict	
D1	P	E1	P	
D2	P	E2	P	
D3	P	E3	P	
D4	P	E 4	P	
D5	P	E5	P	
D6	Р	E6	P	
D 7	P	E7	P	
D8	P	E8	P	
D9	P	E9	P	
D10	P	E10	P	

样品照片 Photos of the sample



电池组外观 View of the battery



电池组外观 View of the battery

样品照片 Photos of the sample



电池组铭牌 View of the battery nameplate



元件电池 View of the component cell

试验仪器设备清单

Test equipment list

		rest equipmen	t H5t		
序号 No.	名称 Name	型号 Type	编号 Equipment No.	校准有效期至 Calibration Date	本次使川 Used (√)
1.	振动试验台 Vibration Platform	DC-300-3	CIS1559-001	2020.04.18	V
2.	冲击试验台 Shock Platform	CL-50/KCL-2000	CIS1559-002	2020.04.18	√
3.	电池温控短路试验机 Battery short circuit by	BE-8102	CIS1737-034	2020.04.18	√
4.	电池低气压试验箱 Low Pressure Chamber	BE-8104	CIS1559-007	2020.04.18	√
5.	电池重物冲击试验机 Shock Testing Machine	BE-8106	CIS1737-036	2020.04.18	√
6.	快速温变试验箱 High-low Temperature Test Chamber	KWGD61	CIS1737-042	2020.04.18	V
7.	电池充放电测试仪 Battery Charge And Discharging Tester	HYNN-20V5A-GGS	CIS1737-043	2020.04.18	V
8.	电池充放电测试仪 Battery Charge And	HYNN-20V5A-GGS	CIS1737-044	2020.04.18	V
9.	数据采集仪 Data Collector	GL840	CIS1737-053	2020.04.18	√
10.	数字万用表 Digital multi meter	34461A	CIS165M-031	2020.04.18	√
11.	电子天平 Electronic balance	JJ224BC	CIS1737-033	2020.04.18	√
12.	多通道短路器 Multi channel short circuit	6×32A	CIS1559-026	2020.04.18	V

注意事项

NOTES

- 1. 本报告未加盖"试验报告专用章"无效;
 This test report is invalid without testing stamp.
- 2. 本报告未经本实验室批准不得部分复印;
 The test report shall not be reproduced except in full without the written approval of the Laboratory.
- 3. 本报告试验结果只对受试样品有效;
 The test results presented in this report is only valid to the samples tested.

实验室地址(Address): 北京亦庄经济技术开发区同济南路 8号

No.8 TongJiNanLu, Yizhuang Economic&Technological

Development Area, Beijing, China

邮政编码 (Zipcode): 100176

电话(Telephone): 010-64102186

传真(Fax): 010-64102185

网址(Website): WWW.CESI.CN